CMC Solid State Amplifiers

1-1000MHz • 10 Watts to 500 Watts, Minimum Rated Power

Instruments for Industry, CMC-series Amplifiers provide outstanding RF performance. These products are available in a wide range of power levels from 10 watts to 500 watts in the 1 - 1000MHz frequency range. These state-of-the-art solid-state power amplifiers are specifically designed for laboratory and all testing applications.

IFI RF amplifiers are very conservatively designed to operate below maximum ratings for ruggedness and long term reliability. Sixth generation LDMOS Transistors provide reliable brute-power performance at frequencies up to 1000MHz.

Our RF power amplifiers feature heavy-duty individually shielded aluminum housings at the module level. This concept of a shielded modular design minimizes internally produced EMI signal leakage and provides easy access for field service and rapid turnaround at depot level repair facilities.

From the ground up, the "CMC-SERIES" products are structurally engineered to withstand operation in mechanically hostile environments. Ruggedized versions are available for applications that will be exposed to very harsh environments.

Features

- Solid State Design
- Rugged Construction & High Reliability
- Instantaneous Broadband Frequency range
- Backlit screen
- Modular Design Construction
- Integrated Force Air Cooling
- Self-diagnostic circuitry
- IEEE-488 interface & RS232 Remote





Models & General Specifications								
Model	Frequency	Rated Power	P1dB Power	Gain (dB)	KVA	Weight	Size	
Number	Range (MHz)	(Watts) Minimum	Watts Minimum	Minimum		In Pounds	In Inches	
CMC10	1 – 1000MHz	10	10	40	.1KVA	25 Lbs	5.25" H x 19" W x 24" D	
CMC25	1 – 1000MHz	25	25	44	.2KVA	30 Lbs	5.25" H x 19" W x 24" D	
CMC50	1 – 1000MHz	50	40	47	.4KVA	35 Lbs	7.00" H x 19" W x 24" D	
CMC100	1 – 1000MHz	100	80	50	.5KVA	40 Lbs	7.00" H x 19" W x 24" D	
CMC150	1 – 1000MHz	150	120	52	.8KVA	50 Lbs	8.75" H x 19" W x 25.25" D	
CMC200	1 – 1000MHz	200	160	53	1.0KVA	70 Lbs	10.5" H x 19" W x 25.25" D	
CMC250	1 – 1000MHz	250	200	54	1.5KVA	80 Lbs	10.5" H x 19" W x 25.25" D	
CMC300	1 – 1000MHz	300	250	55	2.2KVA	90 Lbs	10.5" H x 19" W x 25.25" D	
CMC350	1 – 1000MHz	350	300	56	3.0KVA	100 Lbs	2x 10.5" H x 19" W x 25.25" D	
CMC500	1 – 1000MHz	500	400	57	4.0KVA	200 Lbs	2x 10.5" H x 19" W x 25.25" D	

Instruments For Industry

903 South Second Street · Ronkonkoma, NY 11779 · 631-467-8400 · 631-467-8558 · sales@ifi.com · www.ifi.com

CMC Solid State Amplifiers

1-1000MHz • 10 Watts to 500 Watts, Minimum Rated Power

Standard Features	for IFI CMC S	olid State Series	Amplifiers
-------------------	---------------	-------------------	-------------------

Standard Features: VSWR Reflected Power Protection, the unit operates without damage or oscillation into any magnitude of phase or load impedance, Open & Short Circuit Protection.

* Alternate Prime Power (specify at time of order)

GPIB IEEE 488 & RS232 Remote Control

RF Sample Port on the Front Panel, 112R for rear panel

Internal Pre-amplification to obtain rated output power with an input level of 0 dBm or less.

Gain Control Local & Remote, 30dB range

RF Input/Output Connectors on the Front Panel, 118R for rear panel

Internal Systems Diagnostics & Status Indicators
Total/Operate Elapsed Time Metering in hours

RF Safety Interlock

Forward/Reflected Power Indication simultaneously on Front Panel display

IFI CMC Solid State Series Amplifier Specifications					
Frequency Range:	As Specified in Model Table				
Rated Output Power:	As Specified in Model Table				
Gain @ Rated Power:	As Specified in Model Table				
Prime Power:	As Required (Some are listed below)				
Input/output Impedance:	50 ohms				
RF Input/ Sample Connectors:	Type N Female, unless specified otherwise				
RF Output Connector:	Type N Female				
	Other connectors available by request or specification				
Input VSWR:	2.0:1				
Output VSWR:	2.5:1				
Operating Temp:	0° to 50° C				
Non-operating Temp:	-40° to 70° C (50,000 feet max)				
Humidity:	95% without condensation				
Altitude:	10,000 feet				
Cooling System:	Air cooled, self contained				
Modulation:	AM,FM, Pulse				
Configuration:	Rack Mount as specified in Model Table, or Rack/Cabinet Integrated				
Spurious Outputs:	<-60 dBc nominal				
Harmonics:	-20dBc minimum @ Linear Power				

100, 115, 120 VAC ±10% 50/60 Hz, single phase

220, 230, 240VAC ±10% 50/60 Hz, single phase

120/208 or 200/220/230/240 VAC $\pm 10\%$ 50/60 Hz, three phase Wye or Delta power is available

200/220/230/240VAC $\pm 10\%$ 50/60 Hz, three phase Wye or Delta power is available

Special Prime Powers other then listed are subject to availability

Some Available Options for IFI CMC Solid State Series Amplifiers				
Option 110-1E:	GPIB IEEE-488 RS232 and Ethernet Remote Control			
Option 110-2:	GPIB IEEE-488 and RS 422 Remote Control			
Option 110-3	GPIB IEEE-488 and RS 485 Remote Control			
Option 113:	Chassis slides for a 19" rack mounting			
Option 118A:	RF Input On Front Output On Rear			
Option 118B:	RF Input On Rear Output On Front			

Outline Configurations:


Instruments For Industry


903 South Second Street • Ronkonkoma, NY 11779 • 631-467-8400 • 631-467-8558 • sales@ifi.com • www.ifi.com


AMPLIFIERS


CMC Solid State Amplifiers

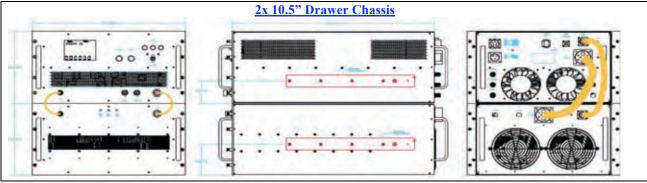
1-1000MHz • 10 Watts to 500 Watts, Minimum Rated Power











Instruments For Industry

903 South Second Street · Ronkonkoma, NY 11779 · 631-467-8400 · 631-467-8558 · sales@ifi.com · www.ifi.com