



# **Medium Voltage Fuses**

**European Standard** 

For Installation Inside Transformers Under Oil



General purpose fuses installed in transformers

The installation of high-voltage fuse-links inside oil filled transformers provides space and cost savings in the total concept of distribution transformer substations. Furthermore they provide superior protection inside the so called "Intrinsically Safe Transformers".

For this purpose, the high voltage fuses are designed as general purpose fuse-links. The fuse-links will provide detection and cut-off of a widest possible range of fault currents.

As well as the desired protection of transformer tanks against bursting, they also interrupt.

The fuse-links fulfill all requirements regarding oiltightness during the manufacturing phase of the transformer itself and also during service operation. The fuse-links are safe up to continuous temperatures of 105°C and can withstand very high temperatures arising during vacuum impregnation of transformers.

The fuse-links are provided with threaded holes size M10 at their contact caps for easy installation inside the transformer.

The fuse is age resistant, owing to the specific design of the fuse element and the use of high grade ceramic as well as appropriate sealing methods. These fuse-links can be used inside oil filled transformers free of any ageing for many decades.

Because these fuses are fitted inside transformers under oil, they are subjected to severe stresses, like partial discharges, high temperatures and vacuum during filling and drying process of transformer during manufacture. Superior design and construction of our fuses and long positive field experience eliminate problems, which may be caused due to such stresses.

# **Summary of Advantages**

- Space and cost saving in distribution transformer substation design
- Protection against short-circuit and internal transformer faults
- Protection against bursting of the transformer through specific characteristic of the fuse-link
- Resistance against ageing





# Medium Voltage Fuses

**European Standard** 

For Installation Inside Transformers under Oil

### **Selection Guide**

Rated Voltage AC [kV]	Class	Part No.	Selector Guide [Page]	Techn. Data [Page]
12	General-purpose	30 310 91	HHO 3	HHO 5
12	Back-up	30 310 11	HHO 3	HHO 5
17.5	General-purpose	30 311 91	HHO 3	HHO 5
24	General-purpose	30 312 91	HHO 4	HHO 6
24	Back-up	30 312 11	HHO 4	HHO 6
36	Back-up	30 323 11	HHO 4	HHO 6

HHO 2 www.siba.de







# **Medium Voltage Fuses**

**European Standard** 

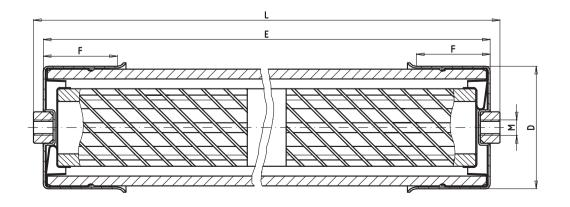
For Installation Inside Transformers under Oil

Rated Voltage	
AC 12 kV	Oiltight

Rated Current [A]	Part No.	Rated Breaking Current [kA]	Class	Weight [kg/1]	Pack
8	30 310 91.8	63	General-purpose	2.4	1
12	30 310 91.12	63	General-purpose	2.4	1
16	30 310 91.16	63	General-purpose	2.4	1
20	30 310 91.20	63	General-purpose	2.4	1
22	30 310 91.22	63	General-purpose	2.4	1
40	30 310 91.40	63	General-purpose	2.4	1
50	30 310 91.50	63	General-purpose	2.4	1
63	30 310 91.63	63	General-purpose	2.4	1
80	30 310 11.80	63	Back-up	2.4	1
100	30 310 11.100	63	Back-up	2.4	1
125	30 310 11.125	63	Back-up	2.4	1

Rated Voltage	
AC 17.5 kV	Oiltight

Rated Current [A]	Part No.	Rated Breaking Current [kA]	Class	Weight [kg/1]	Pack
8	30 311 91.8	63	General-purpose	2.4	1
10	30 311 91.10	63	General-purpose	2.4	1
12	30 311 91.12	63	General-purpose	2.4	1
16	30 311 91.16	63	General-purpose	2.4	1
20	30 311 91.20	63	General-purpose	2.4	1



D 2.48" (63.5 mm)
E 14.17" (360 mm)
F 1.57" (40 mm)
L 14.60" (371 mm)
M M8







**European Standard** 

For Installation Inside Transformers under Oil



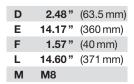
Rated Voltage	
AC 24 kV	Oiltight

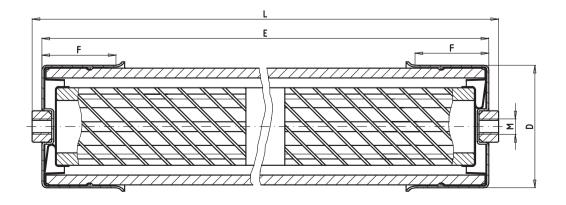
Rated Current [A]	Part No.	Rated Breaking Current [kA]	Class	Weight [kg/1]	Pack
8	30 312 91.8	63	General-purpose	2.4	1
12	30 312 91.12	63	General-purpose	2.4	1
16	30 312 91.16	63	General-purpose	2.4	1
20	30 312 91.20	63	General-purpose	2.4	1
31.5	30 312 11.31.5	63	Back-up	2.4	1
40	30 312 11.40	63	Back-up	2.4	1
50	30 312 11.50	63	Back-up	2.4	1
63	30 312 11.63	63	Back-up	2.4	1
80	30 312 11.80	63	Back-up	2.4	1

Rated Voltage	
AC 36 kV	Oiltight

Rated Current [A]	Part No.	Rated Breaking Current [kA]	Class	Weight [kg/1]	Pack
10	30 323 11.10	40	Back-up	2.4	1
16	30 223 11.16	40	Back-up	2.4	1
20	30 323 11.20	40	Back-up	2.4	1
25	30 323 11.25	40	Back-up	2.4	1
31.5*	30 324 11.31.5	40	Back-up	2.4	1
40*	30 324 11.40	40	Back-up	2.4	1

<sup>\*</sup> E= 17.32 " (440 mm)





HHO 4 www.siba.de





Length	Rated Voltage	Class
360 mm	AC 12 kV	General-Purpose / Back-up

Rated Current [A]	Part No.	Rated Breaking Current [kA]	Power Loss [W]	Class	Pre-arcing I²t-value [A²s]	Total I²t-value [A²s]	
8	30 310 91.8	63	8	General-purpose	172	1 800	
12	30 310 91.12	63	13	General-purpose	340	3 800	
16	30 310 91.16	63	16.5	General-purpose	830	9 200	
20	30 310 91.20	63	20	General-purpose	1 730	17 300	
22	30 310 91.22	63	12	General-purpose	2 260	22 600	
40	30 310 91.40	63	35	General-purpose	3 530	35 500	
50	30 310 91.50	63	46	General-purpose	5 490	55 000	
63	30 310 91.63	63	62	General-purpose	9 030	90 000	
80	30 310 11.80	63	91	Back-up	17 500	175 000	
100	30 310 11.100	63	115	Back-up	41 500	415 000	
125	30 310 11.125	63	176	Back-up	56 500	565 000	

Length 360 I	Length Rated Voltage Class  360 mm AC 17.5 kV General-Purpose				•		
Rated Current [A]	Part No.	Rated Breaking Current [kA]	Power Loss [W]	Class	Pre-arcing I²t-value [A²s]	Total I²t-value [A²s]	
8	30 311 91.8	63	10	General-purpose	172	1 800	
10	30 311 91.10	63	15	General-purpose	250	2 800	
12	30 311 91.12	63	17	General-purpose	460	5 100	
16	30 311 91.16	63	22	General-purpose	1 100	12 000	
20	30 311 91.20	63	27	General-purpose	1 700	18 500	

Time-current characteristics and cut-off current diagram please refer to pages HHO 7 and HHO 8



Length	Rated Voltage	Class	
360 mm	AC 24 kV	General-Purpose / Back-up	

Rated Current [A]	Part No.	Rated Breaking Current [kA]	Power Loss [W]	Class	Pre-arcing I²t-value [A²s]	Total I²t-value [A²s]	
8	30 312 91.8	63	17	General-purpose	172	1 900	
10	30 312 91.10	63	21	General-purpose	250	2 800	
12	30 312 91.12	63	24	General-purpose	460	5 100	
16	30 312 91.16	63	31	General-purpose	830	8 300	
20	30 312 91.20	63	21	General-purpose	1 730	17 300	
31.5	30 312 11.31.5	63	76	Back-up	1 400	14 000	
40	30 312 11.40	63	94	Back-up	2 200	22 000	
50	30 312 11.50	63	108	Back-up	4 700	47 000	
63	30 312 11.63	63	114	Back-up	8 700	87 000	
80	30 312 11.80	63	176	Back-up	13 500	135 000	

Length Rated Voltage 360 mm AC 36 kV	Class <b>Back-up</b>	
--------------------------------------	-------------------------	--

Rated Current [A]	Part No.	Rated Breaking Current [kA]	Power Loss [W]	Class	Pre-arcing l²t-value [A²s]	Total l²t-value [A²s]	
10	30 323 11.10	40	85	Back-up	70	1 100	
16	30 323 11.16	40	50	Back-up	160	1 900	
20	30 323 11.20	40	73	Back-up	550	6 600	
25	30 323 11.25	40	88	Back-up	920	11 000	
31.5	30 324 11.31.5	40	132	Back-up	1 400	16 800	
40	30 324 11.40	40	152	Back-up	2 640	31 700	

TIME/CURRENT CHARACTERISTICS AND CUT-OFF CURRENT DIAGRAM PLEASE REFER TO PAGES HHO 7 AND HHO 8

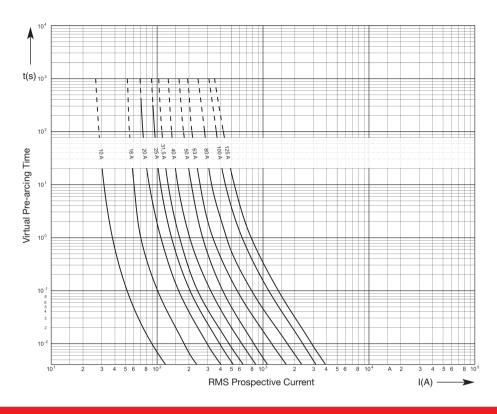
HHO 6 www.siba.de





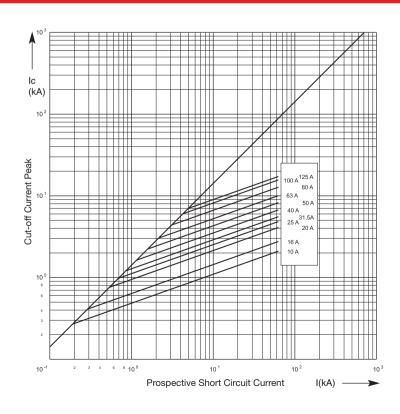
#### **Time-Current Characteristics**

Back-up



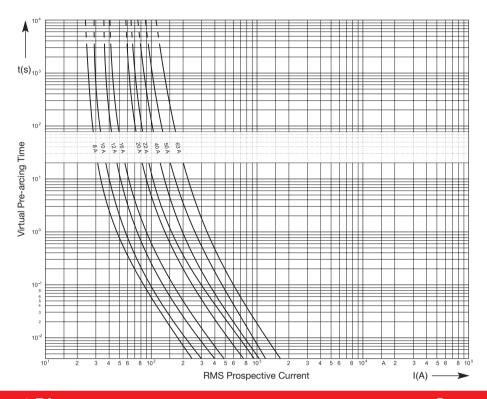
# **Cut-Off Current Diagram**

Back-up



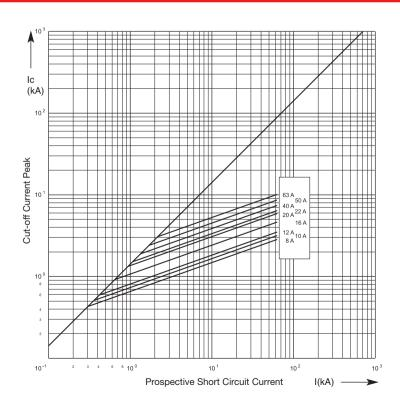
#### **Time-Current Characteristics**

### **General-Purpose**



## **Cut-Off Current Diagram**

**General-Purpose** 







### **Recommendation for Protection of Main Transformer**

Rated Voltage [kV]	[kVA]								1000		
12	8	12	16	20	22	40	50	63	80	100	-
24	8	8	10	12	16	20	20	31.5	40	63	80
36	-	_	10	16	16	20	20	-	_	-	_





HHO 10 www.siba.de